



STEEL BELT TYPE HOME LIFT

- It does not need machine room. It saves the building cost.
- VVVF drive technology: Home elevator dedicated micro-computer control is smooth and comfortable.
- Special traction machine base frame is fixed on guiderail The building does not bear any load.
- Automatic door operator: Variable frequency energy-saving, safe and reliable
- UPS (backup) can release the passengers during power failure.











HOME LIFT WITH CUSTOMABLE

The acme type HOME LIFT has a speed that can be adjusted based on the door model used, 0.30 for swing doors and 0.40 for sling doors, the power consumption savings only 1kw when the lift is used.



DOOR TYPE HOME LIFT The doors for the Orka Acme Home Lift have two options that you can use inside the house, there is a sliding door type and a swing door type. Everything can be chosen according to your needs. **SWING DOOR SLIDING DOOR** Orka Acme Catalogue



HOME LIFT CABIN MODEL

The platform floor has many choices of models, so it is suitable for various structures and building models.

LED PANEL TOUCH SCREEN



CLASSIC PANEL BUTTON





ORKA ACME

Technical Information

LIFT DOOR

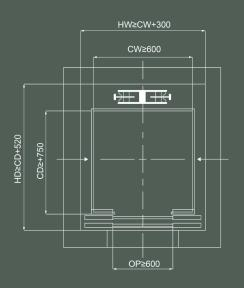
Model

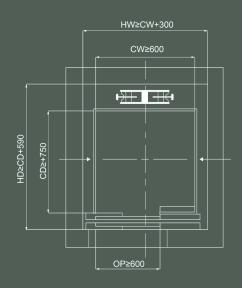
The door is an important part in someone using an elevator in the house, besides that the available building models, and the people who use it can also be a consideration for choosing an elevator door.

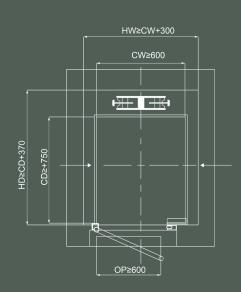
2-Panel Center Open

2-Panel Side Open

Manual Swing Door







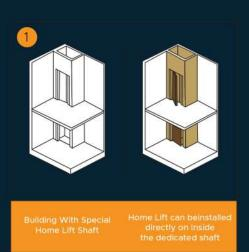
Dimension & Calculations

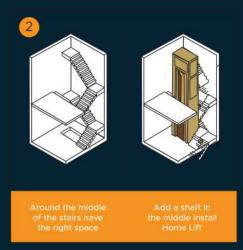
CWT ·	Shaft inner size (mm)		Door type	Max. Cabin inner size (mm)			Max. Door size (mm)		Min. overhead	Min. Pit
	Width	Depth	Door type	Width	Depth	Height	Width	Height	mm	mm
t rear sid	1800	1800	2-panel center	1500	1280	2300	850	2000	3000	300
			2-panel side		1210		1030			
			Manual swing		1430		1500			
Note: the above calculation is only for reference when need offer detail dimensions at jobsite, the final dimensions will be provided by us in official quote.										

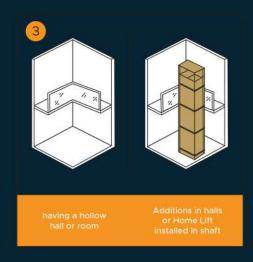
Home Lift Posisition

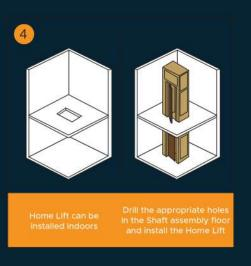
Optional & Suggestions

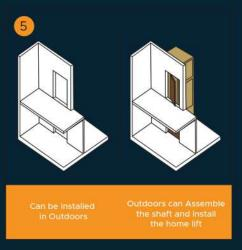
The spot of Home Lift is essential for you to consider before buying it because this will affect the aesthetics of your home. Where later this will provide value from the house you are currently living in, therefore it's a good idea, you know some of the spots where Orka Acme can be installed.











Below 5 housing structures can install our products:

2006 I need to install the well for elevator use.Clients can use metal frame or concrete etc. to preset the well.



Jakarta

Ruko Graha Boulevard, Jl. Raya Boulevard, RW.1, Klp. Gading Tim, Kec. Klp. Gading, DKI Jakarta 14240

Surabaya

Jl. Sukomanunggal No.254, RT.02/RW.02, Tanjungsari, Kec. Sukomanunggal, Surabaya, Jawa Timur 60187

Medan

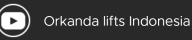
Jl. Puri No.102 A Kota Matsum IV, Medan, Sumatera Utara 20211

Makassar

Jl. Monginsidi No. 32d, RT.3, Maricaya Baru, Kec. Makassar, Sulawesi Selatan 90142

Bali

Pertokoan Soka, Jl. Bypass Ngurah Rai No.18, Tuban, Kec. Kuta, Kabupaten Badung, Bali 80361





@orkandaliftindonesia



@orkanda.id



Orkanda Lift Indonesia



www.orkanda.co.id



(021) 22454705